Role of dentistry in the health sciences, the dental team. Environmental aspects in dentistry.

Dr. Demeter Tamás

Department of General Dental Preclinical Practice





Role of dentistry in the health sciences, the dental team

Past and present

• A Sumerian text from 5000 BC describes a "**tooth worm**" as the cause of dental caries. Evidence of this belief has also been found in ancient India, Egypt, Japan, and China



Past and present

- 2600 B.C. : The first known dentist was an Egyptian named Hesi-Re
- 500-300 B.C.:

Hippocrates and **Aristotles** wrote about dentistry, including the eruption pattern of teeth, treating decayed teeth and gum disease, extracting teeth with forceps, and using wires to stabilize loose teeth and fractured jaws.



• 700-510 B.C.

Etruscan period of dentistry. Some twelve examples of their **fixed or removable bridgework** have been preserved in various museums



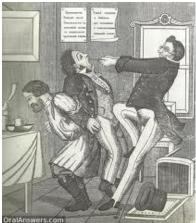


- 25 B.C. 50 A.D.
- **Celsus** He believed that General Physical deterioration caused dental diseases. For tooth aches he prescribed:
 - Mustard seed.
 - Alum for soft tissue disease.
 - Extraction of badly broken down teeth. He recommended filling the cavity with lead prior to extraction to avoid fracturing the crown.
 - Gave first technique for tooth positioning



- The Barber-Surgeons
- At the onset of the Middle Ages the **monks** became physicians and dentists. Barbers had acted as assistants to the monks.
- When the pope in 1163 ruled that any operation involving the shedding of blood was incompatible with the priestly office, the **barber** took over the practice of Surgery.
- They plied their trade in public squares.
- In France in 1700 anyone desiring to practice oral surgery and restorative dentistry had to take a regular prescribed examination







Modern dentistry

- The French surgeon **Pierre Fauchard** known as the "father of modern dentistry". Despite the primitive surgical instruments during the late 17th and early 18th century, Fauchard was a surgeon who made remarkable improvisations of dental instruments, often adapting tools from watch maker, jewelers that he thought could be used in dentistry.
- Publishes The Surgeon Dentist, A Treatise on Teeth (Le Chirurgien Dentiste): basic oral anatomy and function, operative and restorative techniques, and denture construction

• 1840

The **first dental college in the world**, the Baltimore College of Dental Surgery

 1872 A.D. First foot-engine, invented by Morrison.



Specialities

- Dentistry today is somewhat specialized.
- The chronological order of the establishment of the eight specialities:
 - 1. 1901 Orthodontics
 - 2. 1918 Oral Surgery
 - 3. 1918 Periodontics
 - 4. 1918 Prosthodontics
 - 5. 1927 Pedodontics
 - 6. 1937 Public Health
 - 7. 1946 Oral Pathology
 - 8. 1963 Endodontics



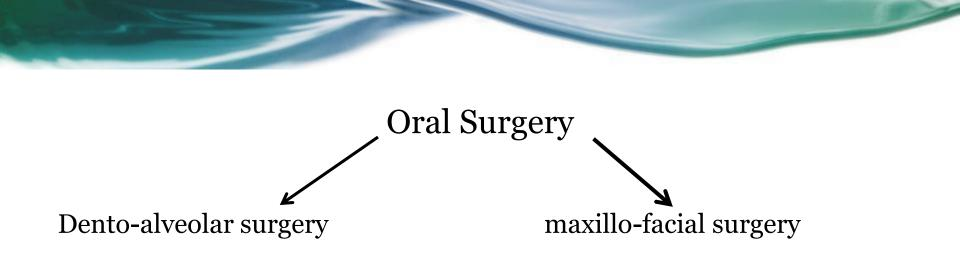
Orthodontics

• concerned with the study and **treatment**

of malocclusions (improper bites), which may be a result of tooth irregularity, disproportionate <u>jaw</u> relationships, or both. Orthodontic treatment can focus on dental displacement only, or can deal with the control and modification of facial growth.







• It includes the diagnosis, surgical and related treatment of diseases, injuries and defects involving both the functional and esthetic aspects of the hard and soft tissues of the head, mouth, teeth, gums, jaws and neck.





Periodontics

 is the specialty of dentistry that studies supporting structures of teeth, diseases, and conditions that affect them. The supporting tissues are known as the periodontium, which includes the gingiva (gums), alveolar bone, cementum, and the periodontal ligament.





Prosthodontics

Prosthodontics is the dental specialty pertaining to the diagnosis, treatment planning, rehabilitation and maintenance of the oral function, comfort, appearance and health of patients with clinical conditions associated with missing or deficient teeth and/or oral and maxillofacial tissues using biocompatible substitutes





Pedodontics

• This discipline focuses on pediatric/adolescent growth and development, disease causality and **prevention**, child psychology and management, and all aspects of the highly-specialized Pediatric restorative techniques and modalities.





Oral Pathology

The clinical evaluation and diagnosis of **oral** mucosal diseases are in the scope of oral & maxillofacial pathology specialists and oral medicine practitioners, both disciplines of dentistry. When a microscopic evaluation is needed, a biopsy is taken, and microscopically observed by a pathologist.





Endodontics

• Endodontists perform a variety of procedures including endodontic therapy (commonly known as "**root canal therapy**"), endodontic retreatment, surgery, treating cracked teeth, and treating dental trauma. Root canal therapy is one of the most common procedures.





The dental team

- Members:
 - Dentists (with or without further specialisations)
 - Dental assistants
 - Dental hygienists
 - Dental technicians
 - Dental office managers
 - Patient coordinators
 - Receptionists



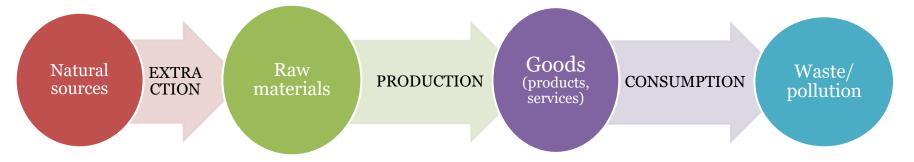


Environmental aspects in dentistry.

Ecological footprint of dental treatments. Sustainability in dentistry and dental waste management.

Why is this topic important?

- We are living in an ecological crisis!
- Reason: Major and fast transformation of the biosphere by humanity through their economical processes embedded into the society → threatening our own life conditions



21. Century → consequences of human transformation of the biosphere: accelerated climate change and environmental pollution
 → irreversible damage to our ecosystems worldwide → threatening human health and well-being

Sustainability

- United Nations Bruntland Report (1987)
- Developmental process which fulfills the needs of the current generation, without sacrificing the ability of the future generations to fulfill their own needs.
- Pillars of sustainability: "three-legged chair" model



FDI (World Dental Federation) political statement of sustainability in dentistry (2017) – most important points:



- Priorizing primary **prevention** in patient care
- Sustainable good practices in the dental office for high quality and secure patient care
- Mitigation of **consumption** (energy, water, paper)
- Environmental aspects in procurement e.g. single-use vs. Multiple-use materials and tools
- Commitment to sustainability of dental industry eco-efficient technologies and materials
- Continuous **education** of sustainability by professional organizations

Barriers of environmental sustainability in dentistry (based on de Leon et al)

- Infrastructural → properties of the built environment; municipal infrastructure; production and procurement chains
- Institutional → special rules of infection control in healthcare facilities versus municipal waste segregation methods
- Educational → gaps of educationg sustainability; lacking knowledge in waste management, environmental protection and ecology
- Individual→ time constraints; restricted knowledge; lack of awareness or interest
- de Leon ML. Barriers to environmentally sustainable initiatives in oral health care clinical settings. Can J Dent Hyg 2020;54(3):156-60.











Ecological footprint



- > The area-projected measure of biosphere transformation.
- > How many land and water does a human society need in a given technological developmental state for self-sustaining and for the absorption of produced waste.
 - Carbon footprint: shows, how many greenhouse gases (GHG) are emitted directly and indirectly into the atmosphere through a company production, a human lifestyle or a product life cycle
 - Unit: t CO2e/year (emission based)
 - Makes a significant part of the ecological footprint → calculation, audit and mitigation strategies are the base of sustainability efforts
 - Measurement according to international environmental economical standards (f.e. life-cycle assessment, LCA)

Ecological footprint of healthcare

- Healthcare actually cannot be regarded as sustainable in an ecological point of view
- Globally, healthcare sector is
 responsible for 5% of the GHG
 emissions of all of the countries; in
 the USA 10%, in Hungary 4.3%
- Increasing social and economical demand for estabilishing more sustainable healthcare systems





Ecological footprint of dentistry

» Most important, measurable inputs of dental ecological

footprint:

- ➤ Staff commuting to work
- ≻ Staff travel related to work
- ➢ Patient travel
- ➢ Procurement
- ≻ Energy use
- ≻Water use
- ≻ Waste management



 Using the upper mentioned inputs we are able to determine the ecological footprint of dental treatments

Ecological footprint of dentistry

 > Duane et al (Centre for Sustainable Healthcare) → Calculated the carbon footprint of the NHS-funded public dental care in England between 2013 and 2014, and made evidence-based suggestions for its mitigation and transforming dentistry into a sustainable way

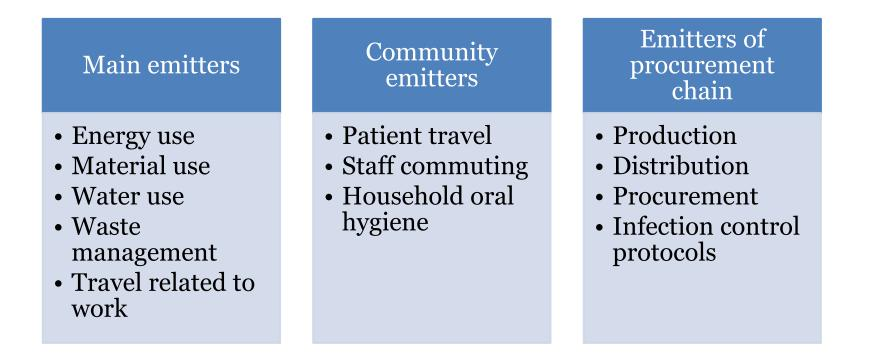


> Applied methods: hybrid analysis → lifecycle assessment + environmental input-output analysis



Ecological footprint of dentistry

Dental care takes part of the total healthcare carbon footprint by 3% (675 kt CO2e) in England.



Duane B, Stancliffe R, Miller FA, Sherman J, Pasdeki-Clewer E. Sustainability in Dentistry: A Multifaceted Approach Needed. J Dent Res 2020;99(9):998-1003

Carbon modelling within dentistry: towards a sustainable future. Public Health of England, 2018.

Main contributors to the carbon footprint of dentisrty

Nitrous oxide release Water Patient travel \triangleright 0.1% 0.9% Waste 0.2% Gas > Staff commuting 7.6% Electricity Staff travel related to 7.7% Patient travel 31.1% work Procurement Procurement Energy use 19.0% \succ Water use \triangleright Waste management \geq Staff travel for work 3.1% Staff commuting 30.3%

Duane B, Stancliffe R, Miller FA, Sherman J, Pasdeki-Clewer E. Sustainability in Dentistry: A Multifaceted Approach Needed. J Dent Res 2020;99(9):998-1003

Carbon modelling within dentistry: towards a sustainable future. Public Health of England, 2018.

- Travel takes 64,5% of the total carbon emission of dentistry! →
 patient travel + staff commuting
- Possibilities for mitigation:
 - Reduce Travel needs by optimizing patient attendance to visits
 - Reduce the Distance between home and workplace
 - Location of Dental office and dental lab
 - Use and support Sustainable methods of travel : walking, cycling, public transport, etc.





→ The carbon footprint of active transport is negligible!





- Procurement (Supply chain) is responsible for 19% of the total carbon footprint of dentistry (in helathcare:58%!) → procuring goods and services, including sustainability aspects of their production
- Possibilities for mitigation:
 - "green" (public) procurement → environmental sustainability (f.e..: collaboration with business partners committed to environmental friendly technologies)
 - ethical (public) procurement → social sustainability (f.e.: collaboration with companies committed to ethical production and trade)
 - Decreasing and rationalizing consumption patterns (procurement restricted to those goods which is strictly needed)
 - Comprehensive stock management and purchasing
 - Priorizing Local procurement sources (producers and distributors) →
 reducing delivery emissions; strengthening local economy

- Procurement (Supply chain) is responsible for 19% of the total carbon footprint of dentistry (in helathcare:58%!)
 → procuring goods and services, including sustainability aspects of their production
- Possibilities for mitigation:
 - Reduce Paper use → use of recycled papers and papers coming from sustainable resources; paper-efficient printing; digitalisation
 - Reduce use of Single-use Plastics → supplementation with multiple-use, sterilizable or biodegradable alternatives
 - Environmentally friendy, non-toxic chemicals → environmentally friendly desinfectants, cleansing agents; use of digital radiography instead of films; making composite restorations instrad of amalgam etc.









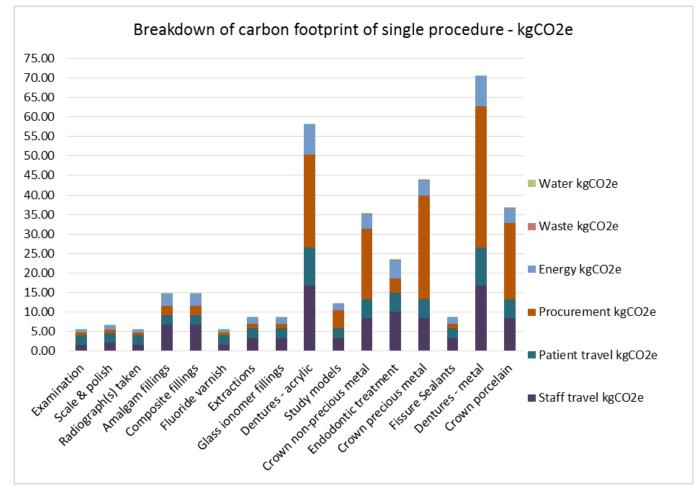
 Deceasing the use of Single-use plastics → supplementing with multiple-use, sterilizable or biodegradable alternatives





- **Energy use** is responsible for 15% of the total carbon footprint of dentistry → electricity, heating & cooling, warm water production
- Possibilities for mitigation:
 - Use of individual, renewable energy sources \rightarrow solar panels, heat pumps etc.
 - Energetical management estabilishing room sizes according to expected loading
 - Energy saving \rightarrow turning off lighting and appliances when not in use, etc.
 - Energy efficiency→ building insulation; doors and windows; heating, warm water producing, ventillation and air conditioning systems; programmable thermostats; dental vacuum pumps and compressors; LED lighting; energyefficient devices

Carbon footprint of some dental treatments and their contributors



Duane B, Stancliffe R, Miller FA, Sherman J, Pasdeki-Clewer E. Sustainability in Dentistry: A Multifaceted Approach Needed. J Dent Res 2020;99(9):998-1003

Carbon modelling within dentistry: towards a sustainable future. Public Health of England, 2018.

Carbon footprint of some dental treatments

- Treatments with the smallest carbon footprint: dental examination (5,5 kg CO2e) < scaling & polishing (6,5 kg CO2e) < tooth extraction; fissure sealing; glass-ionomer filling (all 8,6 kg CO2e) < study cast fabrication (12,1 kg CO2e) < composite filling (14,8 kg CO2e)
- Treatments with the highest carbon footprint : root canal treatment (23,3 kg CO2e) < crown making (35-44 kg CO2e, according to type) < acrylic removable dentures (58,2 kg CO2e) < dentures with cast metal baseplate (70,5 kg CO2e)
- A single dental treatment has a very small carbon footprint ← → All dental examinations in the year of measurement are responsible for up to 27% of dental carbon footprint!

Waste management in dentistry

- Waste is responsible for only a very small amount of dental carbon footprint → reason: production and procurement takes 90% of the carbon footprint of goods!
- Pillars of effective waste management:



- > Preventing waste generation
- > Segregating waste properly
- Regular control "waste audit"

Waste management in dentistry - prevention

- > 3 R / 4R principle!
- ➤ Conscious purchasing & reduction of consumption (Rethink) → 0. Step!



Reuse, if possible

> **Reduce**: water use, paper use

- Use of multiple-use goods and products where possible
- ➤ Donating or selling products which are no longer in use → social and environmental sustainability!
- > **Recycle** \rightarrow selective waste collection!

Waste management in dentistry - collection

> Selective waste collection:

- Collection of non-dangerous municipal waste in every room (paper, plastic, glass, metal, compost)
- Separate collection and delivery of Dangerous electric

waste



- Separate collection of non-dangerous and dangerous healthcare waste in clinical wards; separate collection of pharmaceutical waste based on correct labelling
 - > Prevention of throwing non-contaminated waste into dangerous healthcare waste!



Waste management in dentistry – amalgam waste



- Problem: dental suction units → sewer system → water pollution; environmental mercury load → Minamata treaty (2017)
- From 2018.07.01: making of amalgam restorations are forbidden in milky teeth, under 15 years, in pregnants
- Amalgam separators → From 2019.01.01: **Obligatory** in those offices, where amalgam restorations are placed or removed in Hungary
- From 2021.01.01: **95% retention efficiency** is needed!
- In Hungary, the complete eradication of amalgam restorative materials is projected to 2030

Collection of healthcare waste

Healthcare waste: Waste generated at healthcare providers during their services containing human or animal biological products

- **Dangerous healthcare waste**: those healthcare waste which are classified as dangerous waste
 - Special dangerous healthcare waste
 - **Contaminated sharp instruments** which can cause pinprick accidents or could be contaminated with microorganisms
 - Waste from blood derivates or containing biological remnants
 - Single-use devices contaminated with blood



Collection of healthcare waste

- Only 15% of the complete waste generated in healthcare is regarded as dangerous and deserves special collection → With effective waste segregation systems this can be reduced to 3-5%
- Non-dangerous waste thrown into special dangerous waste collectors unnecessarily increases the quantity of dangerous waste!
- Runcie et al (2018) → according to waste audits done in british hospitals, 59% of the waste thrown into special dangerous waste collectors was thrown in unnecessarily!
- Gaps in the knowledge of healthcare personnel regarding segregation of clinical waste → need of education and awareness raising





Management of healthcare waste with combustion



- Waste combustion facilities are sources of heavy air pollution → toxic materials into the air: dioxines, furanes, heavy metals, organic combustion products → health + environmental risks!
- Combusting healthcare waste was the highest source of **dioxine pollution** in the United States
- Determining new, stricter emission thresholds: USA (1997), EU (2000) → modern filters
- **In Hungary,** the management of dangerous healthcare waste is regularly done by combustion.
- Most efficient way of waste management in terms of infection control, however, the most expensive and pollutant at the same time → importance of conscious waste segregation!

Non-combustion technologies for the management of healthcare waste

- WHO directive (2014) → non-combustible technologies shoud be the long-term goal during the final management of healthcare waste
- Technologies: Thermic (steam sterilization, microwave); Chemical (chlorine and non-chlorine); Irradiation (ionising radiation); Biological (enzimatical degradation)



 No technologies are available for the complete environmentally friendly management of healthcare waste so far...

Bibliography

- <u>https://eionet.kormany.hu/a-fenntarthato-fejlodes-fogalma</u>
- <u>https://hu.wikipedia.org/wiki/%C3%96kol%C3%B3giai_l%C3%A1bnyom</u>
- <u>https://hu.wikipedia.org/wiki/Karbonl%C3%A1bnyom</u>
- Eckelman MJ, Sherman J. Environmental Impacts of the U.S. Health Care System and Effects on Public Health. PLoS One 2016;11(6):e0157014
- Antal ZL. Az éghajlatváltozás hatása a társadalom életére és az egészségügyi ellátásra. Mentálhigiéné és Pszichoszomatika 19 (2018) 3, 268–290
- Healthcare's Climate Footprint Report 2019. Healthcare Without Harm
- de Leon ML. Barriers to environmentally sustainable initiatives in oral health care clinical settings. Can J Dent Hyg 2020;54(3):156-60.
- Antal ZL, Ferencz Z, Páldy A. Éghajlatváltozás és egészség jelentés. Társadalomtudományi Kutatóközpont, 2020.
- FDI World Dental Federation, "Sustainability in Dentistry," Resolution adopted by FDI General Assembly in Aug. 2017. <u>www.fdiworlddental.org/resources/policy-statements-and-resolutions/sustainability-in-dentistry</u>
- Duane B, Stancliffe R, Miller FA, Sherman J, Pasdeki-Clewer E. Sustainability in Dentistry: A Multifaceted Approach Needed. J Dent Res 2020;99(9):998-1003

Bibliography

- Duane B, Harford S, Ramasubbu D, Stancliffe R, Pasdeki-Clewer E, Lomax R, et al. Environmentally sustainable dentistry: a brief introduction to sustainable concepts within the dental practice. Br Dent J 2019;226(4):292-5
- Carbon modelling within dentistry: towards a sustainable future. Public Health of England, 2018.
- B. Duane, D. Ramasubbu, S. Harford, I. Steinbach, J. Swan, K. Croasdale and R. Stancliffe: Environmental sustainability and waste within the dental practice
- Runcie H. Sort your waste! An audit on the use of clinical waste bins and its implications. Future Healthc J 2018;5(3):203-6.
- Mikulás K, Linninger M, Takács E, Kispélyi B, Nagy K, Fejérdy P, et al. [Paradigm shift in conservative dentistry: the end of the amalgam era]. Orv Hetil 2018;159(42):1700-9.
- Sustainable healthcare waste management in the EU Circular Economy model. Healthcare Without Harm Europe, 2020.
- WHO (2014). Safe management of wastes from health-care activities, 2nd ed.
 www.who.int/water_sanitation_health/publications/safe-management-of-wastes-from-healthcareactivities/en/
- 12/2017. (VI. 12.) EMMI rendelet az egészségügyi szolgáltatónál képződő hulladékkal kapcsolatos hulladékgazdálkodási tevékenységekről
- Semmelweis Egyetem Környezetvédelmi Szabályzata. Hatályba lépés napja: 2020. augusztus 6

Thank you for your attention!





#